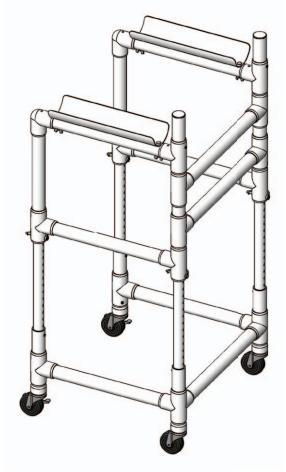


9889 Garrymore Ln Missoula, MT 59808 888-687-3552 | +1-406-549-0769 www.aquacreek.com



# Aqua Walker Manual

**PART #: F-605UW** 

300 LB. [136 kg]
MAXIMUM WEIGHT CAPACITY

**MANDATORY**LEAVE THIS MANUAL WITH WALKER OWNER

Read and follow all instructions.

Safety can only be ensured if the walker is assembled and operated according to these instructions.

- NEVER permit children to use this product unless they are closely supervised at all times.
- Walker not intended for use out of water.
- For safety reasons, NEVER excercise alone in the water.

#### **Aqua Walker Assembly**

The Aqua Walker will arrive partially assembled and should have all the components (Fig. A) for the user to complete assembly. Once all components have been accounted for the first step will be to flip the walker up on its end and install the four (4) casters (Fig. B & C). Be sure that the two (2) casters with the brakes get installed on the back legs of the walker. Next, install the two (2) hand grips and be sure the handle with the red dot lines up with the red dot on the main frame (Fig. D & E, page 3) and same with the blue dot on the opposite handle (Fig. F & G, page 3). Lastly, install the two (2) arm cradles, if needed, using the supplied 1/4" carriage bolts and wing nuts (Fig. H, I & J, page 3). The walker is now fully assembled (Fig. K, page 3) and ready for use.



FIGURE A



FIGURE B



FIGURE C



FIGURE D



FIGURE E



FIGURE F



FIGURE G



FIGURE H







FIGURE J



FIGURE K

#### **Using The Aqua Walker**

The Aqua Walker can be used in two ways. It can be used in its standard configuration, without the arm cradles, that allows a person to use it as they would a normal walker, by gripping onto the horizontal cross supports and supporting themselves using their hands (see "Standard Walker" photo below) or it can be used with the arm cradles that allow the user to rest their forearms on the horizontal cross supports and brace their body using their forearms (see "Walker With Arm Cradles" photo below).



STANDARD WALKER



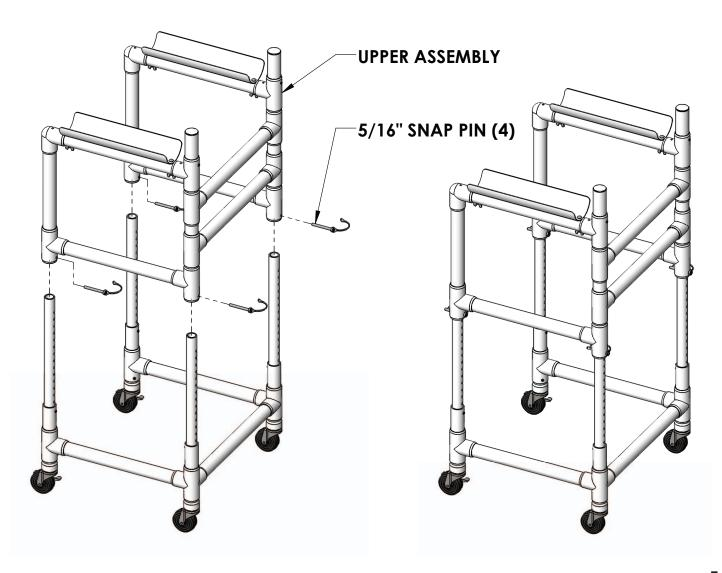
WALKER WITH ARM CRADLES

## **Adjusting The Aqua Walker**

The Aqua Walker is easily adjustable for different heights. It is adjustable in one inch increments from 32 inches to 45 inches, measured from the floor to the top of the armrests. To adjust the height:

- 1) Remove the four (4) 5/16" snap pins.
- 2) Slide the Upper Assembly up or down until the desired height is obtained.
- 3) Replace the four (4) snap pins and snap the clips over the pins to hold them in place.

HINT: Count the holes from the bottom up to the desired hole/location to make sure all four snap pins are at the same height.



# Height Adjustment for Arm Cradle Use

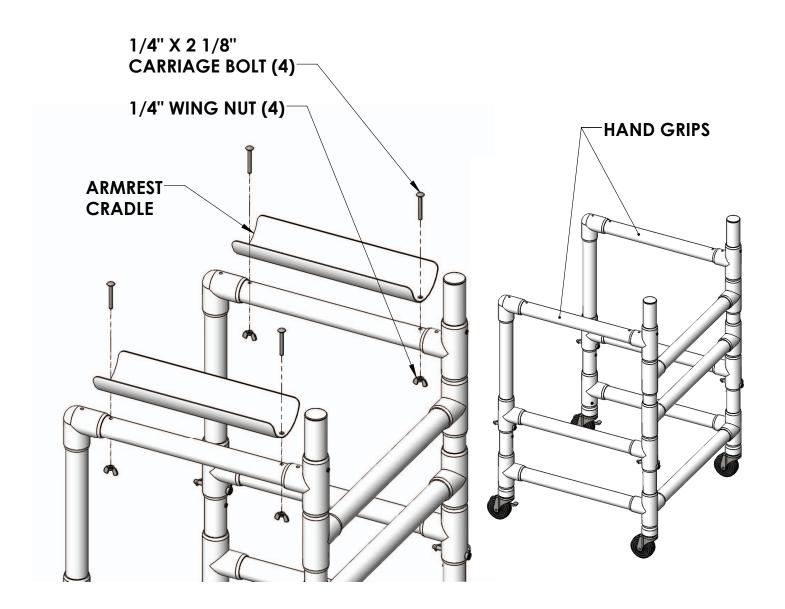
To use the Aqua Walker with the armrest cradles the height should be adjusted so that the arms are bent 90 degrees at the elbow and the cradles are at elbow height for maximum comfort. Adjust the height (see page 5) until the armrests are as shown in the photo below. This configuration gives the user the maximum amount of support and should be used for patients and users that need extra support.



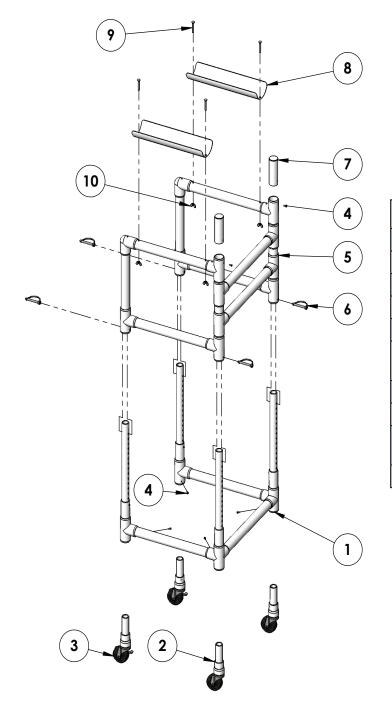
## Converting The Walker To Standard

The Aqua Walker can be used with the armrest cradles, or the armrest cradles can be removed for use as a "standard" walker. To convert the Aqua Walker to a standard walker, follow the following steps:

- 1) Remove the four (4) wing nuts from underneath the armrests.
- 2) Remove the four (4) 1/4" x 2 1/8" carriage bolts.
- 3) Remove the armrest cradles. Be sure to save the cradles and hardware for reattachment.



## **Parts List**



ITEM #	QTY	DESCRIPTION
1	1	LOWER FRAME SUB ASSEMBLY
2	2	CASTER SUB ASSEMBLY
3	2	CASTER WITH BRAKE SUB ASSEMBLY
4	6	SCREW, 316 SS, #8 X 1/2" STS
5	1	UPPER FRAME SUB ASSEMBLY
6	4	PIN, SS, SNAP PIN 5/16" X 2 1/4" USABLE LENGTH
7	2	HANDLE SUB ASSEMBLY
8	2	PVC, 4" ARM CRADLE
9	4	BOLT, 18-8 SS, 1/4-20 X 2 1/8" CARRIAGE BOLT
10	4	NUT, WING NUT, 18-8, 1/4-20, 70910

#### **AQUA CREEK PRODUCTS, LLC LIMITED ONE (1) YEAR WARRANTY:**

#### **UNDERWATER WALKER**

(ITEM #'s F-605UW)

Aqua Creek Products, LLC (a.k.a. Aqua Creek) warrants to the original end user purchaser that products manufactured by Aqua Creek, when properly installed in accordance with assembly and installation instructions and properly used and maintained, shall be free from defects in material and workmanship for a period of **one (1) year from the date of original purchase**, provided that Aqua Creek receives prompt notice in writing of any defect or failure and satisfactory proof thereof, with the following exceptions:

#### **Exceptions:**

- This warranty specifically excludes reimbursement for labor to remove, repair, or install the product and any freight charges.
- This warranty does not cover any damages due to accident, force majeure, act of nature, misuse, abuse, negligence or failure to properly maintain any products, or normal wear and tear from day to day operations.
- In the event that any products are altered, repaired, or improperly installed by anyone without the prior written approval by Aqua Creek, all warranties are void.

IMPORTANT: User is not to exceed the rated weight capacity of this product. It is the responsibility of the product owner to verify the weight of the patron for warranty claim purposes and to ensure that the product is not overloaded.

To initiate a warranty claim, the owner of an Aqua Creek product must provide the place of purchase, in writing, with a full description of the product, its serial number, the dates of purchase and installation, and the exact nature of the defect. Within thirty (30) days after receipt of a written warranty claim by Aqua Creek, and barring any unforeseen delays, the place of purchase will be notified of Aqua Creek's decision regarding the claim. All warranty calculations are from date of original purchase at manufacturer's suggested retail price. Non-payment for product to Aqua Creek may void warranty.

If requested by Aqua Creek, any defective product must be returned, freight prepaid by customer, to Aqua Creek's designated factory location or duly appointed distributor for inspection and/or repair. Aqua Creek will, at its option, repair or replace the failed or defective item, and deliver the repaired product or replacement to the customer. All freight charges are the responsibility of the customer. Products returned to Aqua Creek for which Aqua Creek provides replacement under this limited warranty shall become the property of Aqua Creek. A new warranty period shall **NOT** be established for the repaired or replaced products. Such products shall remain under warranty only for the remainder of the original warranty period on the original products purchased.

This written limited warranty constitutes the final, complete and exclusive statement of warranty terms. No person or organization is authorized to make any other specific or implied warranties or representations on behalf of Aqua Creek.

THE WARRANTIES SET FORTH HEREIN ARE IN LIEU OF ALL OTHER WARRANTIES, EXPRESSED OR IMPLIED, WHICH ARE HEREBY DISCLAIMED AND EXCLUDED, INCLUDING WITHOUT LIMITATION ANY WARRANTY OF MERCHANTABILITY OR FITNESS FOR A PARTICULAR PURPOSE OR USE.

THE SOLE AND EXCLUSIVE REMEDIES FOR BREACH OF ANY AND ALL WARRANTIES WITH RESPECT TO THE PRODUCTS SHALL BE LIMITED TO REPAIR OR REPLACEMENT AT AQUA CREEK'S DESIGNATED FACTORY LOCATION, OR DULY APPOINTED DISTRIBUTOR, OR IN PLACE AT AQUA CREEK'S OPTION. IN NO EVENT SHALL AQUA CREEK'S LIABILITY EXCEED THE ENTIRE AMOUNT PAID TO AQUA CREEK BY THE ORIGINAL PURCHASER FOR THE FAILED OR DEFECTIVE PRODUCT.

IN NO EVENT SHALL AQUA CREEK PRODUCTS, LLC BE LIABLE FOR ANY INCIDENTAL, CONSEQUENTIAL, SPECIAL, INDIRECT, PUNITIVE OR EXEMPLARY DAMAGES OR LOST PROFITS FROM ANY BREACH OF THIS LIMITED WARRANTY OR OTHERWISE.

Aqua Creek Products, LLC 9889 Garrymore Lane Missoula, MT 59808 Toll Free: (888) 687-3552 Local/Intnl: (406) 549-0769 www.aquacreek.com